RESEARCH ARTICLE

OPEN ACCESS

# UTILIZATIONS OF WIRELESS BODY AREA NETWORKS IN MEDICAL EMERGENCY

Dr, A. Chaitanya Krishna<sup>1</sup>,Dr.B.Hari Krishna<sup>2</sup>, Dr.M.Thirupathi<sup>3</sup>. <sup>1,2</sup>Professor, ECE, St. Martin's Engineering College <sup>3</sup>Associate Professor, ECE, St. Martin's Engineering College

Email: <u>drchaitanyaece@smec.ac.in</u><sup>1</sup>, <u>drhariece@smec.ac.in</u><sup>2</sup>, <u>mthirupathiece@smec.ac.in</u><sup>3</sup>

## ABSTRACT

A Wireless Body Area Network (WBAN) is a specific reason sensor arrange intended to work self-sufficiently to interface different clinical sensors and apparatuses, situated inside and outside of a human body. The social insurance segment is progressively searching for cutting edge ICT (Information and Communication Technology) frameworks to proficiently control the medicinal services conveyance for a scope of administrations. Progressed ICT frameworks will have the option to convey medicinal services not exclusively to patients in emergency clinics and clinical focuses; yet in addition in their homes and working environments in this way offering cost reserve funds, and improving the personal satisfaction of patients. These correspondence systems could be either a standard phone arrange, cell phone organize, a devoted clinical focus/emergency clinic system or utilizing open WLAN (Wireless Local Area Network) hotspots otherwise called WiFi. A WBAN can likewise exploit broadly conveyed portable information systems, for example, the 3G/4G information systems to transmit tolerant information. This paper talk about the WBAN based system to gather the information from various patients.

Keywords: WBAN, WLAN, Zigbee, ICT, CCU, WMTS

# 1) INTRODUCTION

With the fast headways of remote communication[1] and semiconductor advancements the territory of sensor arrange has become altogether supporting a scope of uses including clinical and medicinal services systems[2]. A Wireless Body Area Network (WBAN) is a specific reason sensor organize designed[3] to work independently to associate different clinical sensors and machines, situated inside and outside of a human body[4]. Presentation of a WBAN for clinical observing

and different applications will offer adaptabilities and cost sparing choices to both social insurance experts and patients[5],[6]. A WBAN framework can offer two noteworthy points of interest with current electronic contrasted patient systems[7]. The main preferred observing position is the portability of patients because of utilization of convenient observing gadgets. Second favorable position is the area free observing facility[8]. A WBAN hub being a selfsufficient device[9] can look and locate an appropriate correspondence system to transmit information to a remote database server for capacity. It is likewise conceivable that a WBAN will associate it self to the web to transmit information in a non-intrusive way.

The medicinal services area is progressively searching for cutting edge ICT (Information Communication and Technology)[10] frameworks to effectively regulate the social insurance conveyance for a services[11]. scope of Progressed ICT frameworks will have the option to convey medicinal services not exclusively to patients in clinics and clinical focuses; yet additionally in their homes and working environments in this manner offering cost investment funds, and improving the personal satisfaction of patients. A WBAN will comprise of various little sensor hubs and a Gateway node[12] used to interface with the outside database server. The Gateway hub could interface the sensor hub to a scope of media transmission systems. These correspondence systems could be either a standard phone organize, cell phone arrange, a committed clinical focus/emergency clinic system or utilizing open WLAN (Wireless Local Area Network) hotspots otherwise called WiFi. A WBAN can likewise exploit generally conveyed versatile information systems, for example, the 3G/4G information systems to transmit understanding information.

## **PROPOSED SYSTEM**

The WBAN idea lately has stood out of clinical and ICT specialists. ICT frameworks are as of now being used in clinical territories however their applications are constrained. The principle disadvantage of current frameworks is the area explicit nature of the framework because of the utilization of fixed/wired frameworks. There are many existing clinical observing frameworks utilizing specific types of gear which could send information utilizing either standard phone lines or extraordinarily structured system for clinical applications. Be that as it may, these frameworks are not area autonomous and as a rule they are awkward in nature because of utilization of wired sensors. Utilization of a WBAN can present area autonomous observing frameworks. WBAN applications can likewise be reached out to sports preparing territories where competitors or players can be observed to discover their insufficiencies or to improve their abilities. The proposed framework is appeared in Fig(1)[1].

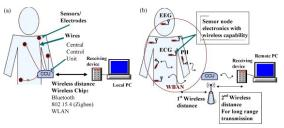


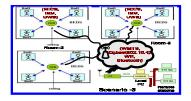
Fig. 1. (a&b) A wireless body area network system. Collecting and monitoring data from individual wireless sensor nodes from a single human body via

the gateway CCU.

### 2) MEDICAL APPLICATION SCENARIOS

The use of Wireless Body Area Networks (WBAN) in clinical situations may comprise of sensor hubs appended to or embedded into a human body. These sensor hubs have remote transmission ability and sense organic data from human body to transmit over a short separation to a control gadget worn on the body or set at an available area. A sensor hub gadgets ought to be miniaturized, lowcontrol and distinguish clinical signals, for electrocardiogram example, (ECG), (PPG), photoplethysmogram electroencephalography (EEG), beat rate, blood stream, weight, and temperature. The gathered information from the control gadgets are then moved to remote goals in a remote body zone arrange for analytic and restorative purposes consolidating another remote system for a long range transmission (See Figure 1). In this way WBAN requires singular remote sensor hub with no wire associations. Every individual sensor hubs will legitimately move the detected physiological information to a control unit (CCU) and afterward to remote stations for indicative and medicinal services purposes.

One of the fundamental utilizations of a WBAN is in clinical consideration condition where states of an enormous number of patients could be ceaselessly checked. Figure 2 shows a WBAN based checking situation pertinent to an emergency clinic condition. The figure speaks to a few rooms at a solitary medical clinic floor. The framework in figure 2 incorporates singular remote sensor hubs that can move an individual's physiological information, for example, pulse, circulatory strain, ECG, EEG EMG by means of a remote connection, without the need of any wired association. Every sensor will have remote capacity and its plan will be optimixed as far as the physical qualities of the physiological sign. The determination of remote plan for sensor hubs will rely upon especially on the earth of



Fig(2): WBAN based hospital Environment

the sensors hubs to be utilized and its sign trademark. What's more, we additionally interfaced our gadgets with IEEE 802.15.4 (Zigbee) and WiFi connects to cover a huge region of a body region arrange, as portrayed in Figure 2.

## **3) IMPLEMENTATION**

A WBAN structure that has been expected for restorative administrations applications is presented around here. Gear equipment and programming programs are created for the circumstance presented in Fig. 2. In the use, one

of the clinical or ISM bunches MICS (Medical Implant Communication Service) or WMTS (Wireless Medical Telemetry Systems) or 433 ISM gatherings will be used between one CCU and its sensor center points (the fundamental distant association). CCUs will interface with one of existing distant standards, for instance, Bluetooth, ZigBee, and WiFi for a far off noticing structure using a convenient framework or the web. Two pieces of programming have been made in this endeavor. The item abiding at the local PC is named as the GATEWAY. The action of GATEWAY is to gather data from the CCU through RS232/USB connection and advances it to the distant PC using TCP/IP relationship over an Ethernet coordinate. The item living at the Remote PC is named as BSN Application. The BSN Application will analyze data from the close by PC, convert and stores them onto the distant PC to be analyzed later by prosperity specialists. The beneficiary station (for instance the far off PC) is good for showing all the got data on a User Display Graphic (GUI) and is moreover fit for taking care of all the data in the information base plan of a clinical core interest.

A gear game plan to realize the clinical circumstance presented in this portion is portrayed in Figure 3. Patients' physiological limits are shipped off widely appealing CCUs and a while later to the base station. We are using

a multi-hopping framework technique that includes three frameworks organization levels in the system. A framework between sensors CCU, another framework level is between CCUs-base station, and the last correspondence interface is between base stations in the clinical core interests. The important far off association is regularly under 10 meters. The ensuing association centers around a division of more than 100 m. Transport of data to far off objectives is sent through the web. A CCU can be used for one individual in the clinical concentration or can be used subtly in a patient home. If more than one patient offers a CCU box, the CCU can either be related with a local PC in the room or it can send data to another distant CCU box that is attached to a close by PC through another far off association using the WMTS (600 MHx) interface as depicted in Figure 2.

The WBAN in Figure 3 is a multi-bobbing distant clinical framework that uses MICS band to get data from sensors put on or in the body. The WMTS band is used in the street center point for a far off correspondence interface. The MICS band has a low release power of 25  $\mu$ W, identical to the UWB. The lower power use incorporate is sensible for clinical sensor center points. Hardware and programming plans are realized in the structure to outfit a multi-understanding noticing structure with data move limit over a

framework or the web to a far off PC. A media will layer (MAC) has been completed on the made gear to help multi-lenient noticing office.

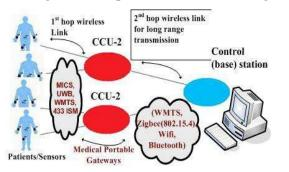
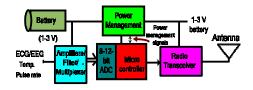


Fig. 3. Multi-hopping WBAN based multi-patient monitoring.

#### **Sensor nodes Design**

Sensor hubs are intended to gather crude signs from a human body. A sensor hub embraces three assignments: identifying signal by means of a frontend, digitixing/coding/controlling for a multi get to correspondence lastly remote transmission through a radio handset innovation, as appeared in Figure 4. What's more information procurement and handling, the microcontroller keeps up a force the executives plan to control the conveyance of the vitality from battery in an optimized way. The sign from a human body is normally powerless and combined with commotion. To begin with, the sign ought to experience an intensification procedure to build the sign quality. It at that point goes through a sifting stage to evacuate undesirable signals and commotion. After which, it will experience an Analog to Digital transformation (ADC) stage to be changed over into advanced for computerized handling. The digitized signal is then handled and

put away in the microchip (for example microcontroller). The microcontroller will at that point pack those information and transmit over the air by means of a handset. Sensor hubs are intended to be little and force productive with the goal that their battery keep going for quite a while. Figure 5 shows the equipment usage of a sensor hub containing all the squares appeared in Fig.4.



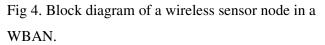




Fig. 5. A 4-channel sensor node.

#### **CCU and Gateway Design**

The essential capacity of the CCU is to gather information from sensor hubs by means of the remote MICS band interface and forward these information to a nearby just as to a remote PC for additional examination. As clarified in the situation given in Fig. 1, two CCU gadgets are required so as to give a total WBAN transmission inclusion in clinical focuses. One CCU is intended to be

associated with a PC (Fig. 6) by means of the USB port while the other CCU is utilized to work as a halfway gadget (Fig. 7) that presents a subsequent remote connection for a more extended territory remote sensor organize. The last case is increasingly reasonable for huge clinical focuses and capacities as a middle gadget. Albeit both CCUs can be utilized for different patients checking, the first CCU type (CCU-1) can likewise be valuable for private utilization at home or in a room of a clinic for a solitary patient observing.




Fig. 6. CCU-1: a central control unit (CCU) used individually.



Fig. 7. CCU-2: Intermediate Central Control Unit (CCU).

# RESULTS

This contraption is shared by more than one patient and flexible. It contains a twofold distant handset to help two directional far off associations. The checking of the steady sign like ECG, EMG and EEG is continuously tangled stood out from limits, for instance, beat rate and temperature signals. Not in the slightest degree like temperature and heartbeat rate, the information shipped off the CCU requires a constant and undisturbed examining period as high as 400 models for each second, every illustration of sixe 10 pieces will require an affiliation speed of 4000 bps. To think about MAC overhead and pack retransmission, the baud rate (for instance data rate) for the RF association should be at any rate double this rate. Ordinarily ECG and EEG signal has adequacy of under 500µV with repeat under 100 Hx. The frontfinish of the sensor center (.e. interface contraptions) uses instrumental speaker an (INA321) and a working low pass channel (LTC6081) (TI 2009). While working in shut down mode it uses under 3µA. Figure 8 is an ECG signal got from our set up. Each sensor center addressing only a solitary patient can simply have one ECG. To clear out the DC disturbance (50 Hx/60 Hx impedance) a recursive channel has been realized at the PC to get an accurate ECG signal. Showed up in Figure 9, by tapping on 50 Hx channel, the recursive advance channel deals with the got ECG signal.

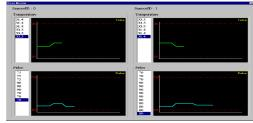


Fig. 8. Live monitoring of multi-patients (physiological data presented in a graphical form

at the remote PC). SensorID is used to define each patient.

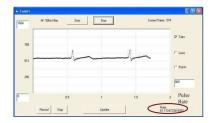


Fig. 9. A clean wireless ECG monitoring showing 4. pulse rate is displayed.

# CONCLUSION

WBAN innovation just as primary ideas and applicable structure strategies. To build up an effective WBAN framework it is important to utilize propelled structure ideas to build up its equipment and conventions. Equipment and convention structure strategies introduced in this section can be utilized to build up a productive WBAN framework. The exhibition examination area introduced a few outcomes which will give a plan to analysts and framework engineers how a WBAN will act in a multi-tolerant checking condition. Further work will be important in future to grow completely independent, long life, sight and sound WBAN frameworks which could be utilized to help advance clinical symptomatic frameworks.

# REFERENCES

- Jamil. Y. Khan and Mehmet R. Yuce," Wirelee Body Area networks for Medical applications" School of Electrical Engineering & Computer Science, The University of Newcastle, Australia,2017
- Anliker, U. *et al.* AMONI: a wearable multiparameter medical monitoring and alert system. *IEEE Trans. Information Tech. In Biomedicine*, December 2015, vol. 8, no: 4, pp.415-427, ISSN: 1089-7771
- Bradley PD. (2017) Implantable ultralowpower radio chip facilitates in-body communications. (Zarlink semiconductor) RF Dessign 2017; 20-24, Zarlink
  - Bugler G. and Yuce M. R. "Communication protocols for a multi-hoping wireless body sensor network," Technical Document, University of Newcastle, November, 2010
- Dong-Sun, K., et.al, (2009) Block Based PHY and Packet transmission for low data rate inbody WBAN, IEEE802.15.6 group working document: IEEE802.15-09-0317-0006, May 2009.
- 6. FCC, (2003) FCC Rules and Regulations, "MICS Band Plan," Table of Frequency Allocations, Part 95, Jan. 2013
- Golmie, N., Cypher, D. & Rebala, O. (2016), Performance analysis for low rate wireless technologies for medical applications, *Computer Communications*, vol:28, no: , pp. 1266-1275, ISSN: 0140-3664
- Gutierrex, G. A., et.al, (2001) IEEE802.15.4: a developing standard for low-power low-cost wireless personal area networks, *IEEE Network*, Sept/Oct-2001, vol: 15, issue: 5, pp: 12-19, ISSN: 0890-8044
- 9. Ho C. K. and M. R. Yuce, (2008) Low Data Rate Ultra Wideband ECG Monitoring System, *Proceedings of the IEEE Engineering in Medicine and Biology Society Conference (IEEE EMBCO8*), pp. 3413-3416, August 2008, IEEE, Vancouver, British Columbia, Canada
- 10. Khan, J.Y., Hall, D.F. and Turner, P. D. (2006) Development of a Wireless Sensor Network System for Power Constrained Applications", *IEEE Asia Pacific Conferences on Circuits*

and Systems, 2006, pp. 147-150, IEEE, Singapore

- 11. Mark, J.W. & Zhuang W. (2003). Wireless Communications and Networking, pp. 63-116, Prentice Hall, 0-13-040905-7, USA.
- 12. Omeni, O., Wong, A. C. W, Burdott A. J. & Toumaxou, C. (2008) Energy Efficient

Medium Access Protocol for Wireless Medical Body Area Sensor Networks, *IEEE Transactions on Biomedical Circuits and Systems*, vol:2, no:4, December 2008, pp. 251-258, ISSN: 1932-4545